LED Module

LT-M562F LT-M562G LT-M562H















Features & Benefits

- Easy connection with re-workable poke-in connector
- Fit better to replace conventional T5, T8 fixture with narrow width
- Full Certifications

Applications

Indoor Lighting:

- Office / Retail/ Living space
- Area Panels, Troffer and Linear Pendants
- Channel and Cove lighting



Table of Contents

1.	Product Code Information	 3
2.	Characteristics	 4
3.	Structure and Assembly	 8
4.	Certification and Declaration	 12
5.	Label Structure	 13
6.	Packing Structure	 15
7.	Precautions in Handling & Use	 16



1. Product Code Information

a) M562F

Nominal CCT (K)	Product Code
2700	SI-B9W111560WW
3000	SI-B9V111560WW
3500	SI-B9U111560WW
4000	SI-B9T111560WW

b) M562G

Nominal CCT (K)	Product Code
2700	SI-B9W151560WW
3000	SI-B9V151560WW
3500	SI-B9U151560WW
4000	SI-B9T151560WW

c) M562H

Nominal CCT (K)	Product Code
2700	SI-B9W171560WW
3000	SI-B9V171560WW
3500	SI-B9U171560WW
4000	SI-B9T171560WW



2. Characteristics

Item	Rating	Unit	Remark
Rated Lifetime	>50,000	hour	-
Ingress Protection (IP)	no rating	-	
Ambient / Operating Temperature (t _{amb})	$-20 \sim +50$	°C	
Storage Temperature	$-30 \sim +80$	°C	

a) M562F

Item	Nom. CCT		Rat	ting		Remark
	(K)	Min	Тур.	Max	Unit	Remark
	2700	898	1020	1146		
Lumineur Flux (A.)	3000	924	1050	1176		
Luminous Flux (Φ_v)	3500	986	1120	1254	lm	
	4000	1030	1170	1310	_	
	2700	-	92	-		
I	3000	-	95	-	lm/W	$I_f = 450 \text{ mA}$ $t_p = 50 \text{ °C}$
Luminous Efficacy	3500	-	101	-		
	4000	-	105	-		
	2700	2607	2679	2756	— К	
ССТ	3000	2874	2962	3055		
CCI	3500	3241	3355	3469		— К
	4000	3784	3930	4089		
Color Consistency (initial)		-	3	-	MacAdam step	
Color Rendering Index (Ra)		90	-	-	-	
Operating Current (I _f)		-	450	-	mA	-
Operating Voltage (V _f)		23.6	24.7	26.0	Vdc	$I_f = 450 \text{ mA}$
Power Consumption		-	11.1	-	W	$t_{\rm p} = 50 \ {\rm ^oC}$

Notes:

1) t_p : temperature at which performance is specified; measured at "Tc point".

2) Samsung maintains a measurement tolerance of: Luminous flux: ±7 %, CRI: ±3.0, Voltage: ±0.3 V.



b) M562G

Item	Nom. CCT	CT Rating				Remark
	(K)	Min	Тур.	Max	Unit	Remark
	2700	1188	1350	1512		
Luminous Flux (Φ_v)	3000	1214	1380	1546	lm	
Luminous Flux (Ψ_v)	3500	1302	1480	1658		
	4000	1364	1550	1736	_	
	2700		91			
Luminous Efficacy	3000	-	93	-		
Lummous Enreacy	3500	-	100	-		$I_{\rm f}\!=\!600~{\rm mA}$
	4000	-	105	-		$t_{\rm p} = 50 \ {\rm ^oC}$
	2700	2606	2678	2755		
ССТ	3000	2925	3014	3112	— К	
cci	3500	3236	3351	3465		
	4000	3784	3930	4089		
Color Consistency (initial)		-	3	-	MacAdam step	
Color Rendering Index (Ra)		90	-	-	-	
Operating Current (I_f)		-	600	-	mA	-
Operating Voltage (V_f)		23.6	24.7	26.0	Vdc	$I_{\rm f}\!=\!600~mA$
Power Consumption		-	14.8	-	W	$t_{\rm p} = 50 \ {\rm ^oC}$

Notes:

3) t_p : temperature at which performance is specified; measured at "Tc point".

4) Samsung maintains a measurement tolerance of: Luminous flux: ±7 %, CRI: ±3.0, Voltage: ±0.3 V.



c) M562H

Item	Nom. CCT Rating		Remark			
	(K)	Min	Тур.	Max	Unit	Remark
	2700	1461	1660	1859		
Luminous Flux (Φ_v)	3000	1496	1700	1904	lm	
Luminous Flux (Ψ_v)	3500	1602	1820	2038	1111	
	4000	1672	1900	2128	_	
	2700	-	99		_	
Luminous Efficacy	3000	-	101	-	Im/W $I_f = 700 m/t_p = 50 °C$ $I_p = 50 °C$	
Lummous Enreacy	3500	-	108	-		$I_{\rm f}\!=700~mA$
	4000	-	113	-		$t_{\rm p} = 50 \ {\rm ^oC}$
	2700	2606	2678	2755		
ССТ	3000	2925	3014	3112		
	3500	3236	3351	3465		
	4000	3784	3930	4089		
Color Consistency (initial)		-	3	-	MacAdam step	
Color Rendering Index (Ra)		90	-	-	-	
Operating Current (I _f)		-	700	-	mA	-
Operating Voltage (V_f)		22.0	24.0	26.0	Vdc	$I_{\rm f}\!=700~mA$
Power Consumption		-	16.8	-	W	$t_{\rm p} = 50 \ ^{\rm o}{\rm C}$

Notes:

5) t_p : temperature at which performance is specified; measured at "Tc point".

6) Samsung maintains a measurement tolerance of: Luminous flux: ±7 %, CRI: ±3.0, Voltage: ±0.3 V.



Item	Nominal*	Life**	Max***	Unit
Temperature	50 (<i>t</i> _p)	M562F: $70(t_{p,50})$ M562G/H: $80(t_{p,50})$	90(<i>t</i> _c)	°C

Notes:

- * Temperature used to specify performance of the module (t_p) .
- ** Rated maximum performance temperature at which lifetime is specified $(t_{p, 50})$.
- *** Rated maximum temperature, highest permissible temperature to avoid safety risk (t_c).

All temperatures are measured at the designated "Tc point" as indicated on the module.



7



3. Structure and Assembly

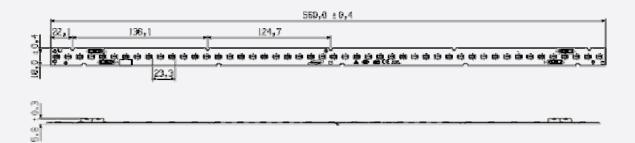
a) Appearance



b) Dimension

M562F

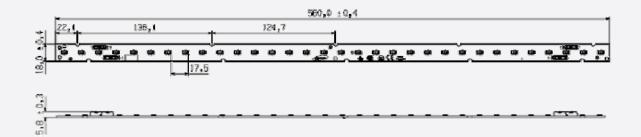
Dimension	Specification	Tolerance	Unit
Module Length	560	±0.4	mm
Module Width	18.0	±0.4	mm
Module Height	5.8	±0.3	mm
PCB Thickness	1.6	±0.16	mm
Module Weight	27.0	±1.1	g





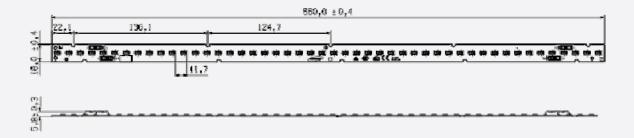
M562G

Dimension	Specification	Tolerance	Unit
Module Length	550	±0.4	mm
Module Width	18.0	±0.4	mm
Module Height	5.8	±0.3	mm
PCB Thickness	1.6	±0.16	mm
Module Weight	27.0	±1.1	g



M562H

Dimension	Specification	Tolerance	Unit
Module Length	550	±0.4	mm
Module Width	18.0	±0.4	mm
Module Height	5.8	±0.3	mm
PCB Thickness	1.6	±0.16	mm
Module Weight	28.0	±1.1	g





c) Assembly

Connectors on the board are provided for easy wiring with the LED driver and between modules

ç 🐂 🗇	• • •	9 ()	9 🛎 19	1	e 13	•	E 13	1 1 5 (5)	15-13) 0	B 13	B (5)	B B	1 9	1 5 (5)	5 0	10 (C)	1 3	5	•
ç 📮		Þ	u u		F 1	* ¥	H	 -		H	,	1	1	• (P	-	Contract of	ee.		-
с <mark>в</mark> т	16 16 T	1					6 18 1	\$ 15 0	0-1			-	44	-	-	a burlow b	5 15 15 10 10 10 10 10 10 10 10 10 10 10 10 10		
	J																	1	

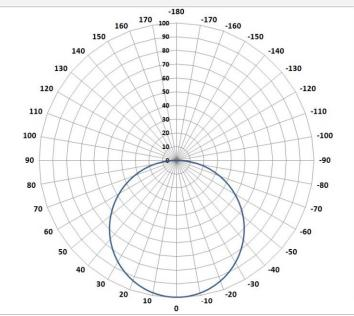


d) Structure

Item	Specification
LED	LM561B Middle Power LED
PCB	Material: copper, solder mask, epoxy
Connector	Reworkable poke-in connector type
Wire	24~18 AWG; terminal strip length of 7.5~8.5 mm

e) Light Distribution

Polar Intensity Diagram: Beam Angle $115 \pm 5^{\circ}$





f) Thermal Management

Performance temperatures are measured on "Tc point" as indicated on the module.



g) Schematic Circuit

M562F

M562G

M562H

8s X	Зр	+		8s)	(4p	+1 1-	•				8s X	(6р	+ 1-
A		┘└_ I®2ă			Ø.	, 」 ∟ 	Ţ		le st	1 ISTRI	∮		
			Ø.	Q Z	ФŻ	Ø 本							
ø a	\$	\$	Ø.	Ø 本	ত্ব	Ø 本		\$	S	¢ a	ø <u>s</u>		Ø ⊅
Ø A	Ø ⊅	\$	Ø.	Ø A	¢	ØĂ		Ø Z	Ø A	Ø.	Ø Þ	Ø A	§⊠
¢.	<u>م</u>	\$	Ø.	Ø\$	ØX	ØĂ		ø z	¢ A	Ø.	Ø.	¢ A	¢ Z
¢ A	函	\$	Ø\$	Ø A	Ø\$	ወ최		¢ A	¢ a	Ø X	ø Þ		ø ⊉
¢ ⊅	Ø ⊅	\$	Ø A	\$ \$	Ø\$	Ø\$		Ø A	\$	Ø.	Ø.	\$	©⊅
¢ Z	Ø Z	A	Ø A	Ø.	Ø.	Ø.				ØX	Ø.		Ø.



4. Certification and Declaration

Item	Compliant to	Remark			
	CE	IEC / EN62031, IEC /EN 62471			
Test & Castification	ENEC	IEC / EN 62031, IEC / EN 62471			
Test & Certification	UL / cUL for Component	UL 8750			
	Photo biological Safety(LM561B LED)	IEC / EN 62471			
	RoHS	Hazardous Substance & Material			
Declaration	REACH	Hazardous Substance & Material			



5. Label Structure

a) Module Label



Size : 10(L) x 5.5(W)

The lot number is composed of the following characters:

- A. Barcode type : 2-dimensional data matrix code
- B. Information of Barcode

① Example : SI-B8X071300WW_K2241000014000K-S01

1	1		1	
1	2	34 5	6	78

2 38 digits: Model code (15) + Space (1) + SMT date (4) + SMT line No (1) + Serial No.(5)

+ Color temperature (5) + LED maker (2) + GROUP No (2)

- C. Number information
- ① Model code: SI-B8X071300WW

X: W (2700K), V (3000K), U (3500K), T (4000K), R (5000K)

- 2 Space: Space
- ③ SMT date: K224 (2010-Feburary-24th)
- A (2000), B(2001) · · · · · · J(2009), K(2010), L(2011), · · · · · (year)
- 1(January), 2(February), · · · · · 9(September), A(October), B(November), C(December) (month)
- 01, 02, · · · · · · 31th (date)
- ④ SMT Line No. : 1 line

1~9, A(10), B(11), C(12), D(13), E(14), F(15)

(5) Serial No: 00001

00001~999999: Setting "00001" every working day

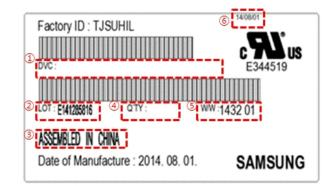
- 6 Color temperature: YZ00K
 - Y: 27, 30, 35, 40, 50
- ⑦ LED Maker: -S (Samsung)
- (8) Group No: 01 (Binning group)



13



b) Box Label



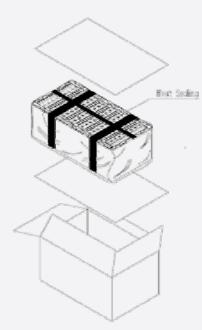
The lot number is composed of the following characters:

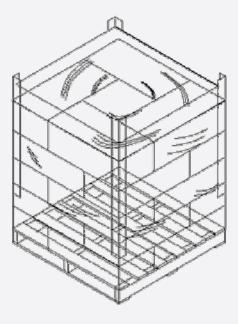
(1)	:	Product code
2	:	Lot ID
3	•	Place of origin
4	:	Quantity
5	:	Describe production week
6		Date of Issue



6. Packing Structure

a) Packing Process





b) Packing

Decking	Oursetite (modulas)	Dimension (mm)								
Packing	Quantity (modules)	Length	Width	Height	Tolerance					
Outer Box	280	605	449	165	±5					
Pallet	5,600	1100	1100	130	-					



7. Precautions in Handling & Use

A. The LED Lighting Modules for white light are devices which are materialized by combining white LEDs.
The color of white light can differ a little unusually to diffuser plate(sign-board panel).
Also when the LEDs are illuminating, operating current should be decided after considering the ambient maximum temperature.

B. Handling

To prevent the LED Lighting Modules from making any defectives, please handle the LED Lighting Modules with care as follows.

- (1) Don't drop the unit and don't give the unit any shocks.
- (2) Don't bend the PCB and don't touch the LED Resin.
- (3) Don't storage the Module in a dusty place or room.
- (4) Don't take the product apart.
- (5) Don't touch the LED and also PCB and other circuit parts of Module with your naked fingers or sharpness things.
- (6) Take care so that do not pull wire with hand in case of carries or moves LED Lighting Modules.

C. Cleaning

The LED Lighting Modules should not be used in any type of fluid such as water, oil, organic solvent, etc. It is recommended that IPA (Isopropyl Alcohol) be used as a solvent for cleaning the LED Lighting Modules. When using other solvents, it should be confirmed beforehand whether the solvents will dissolve the package and the resin or not. Freon solvents should not be used to clean the LEDs because of worldwide regulations. Do not clean the LED Lighting Modules by the ultrasonic. Before cleaning, a pre-test should be done to confirm whether any damage to the LED Lighting Modules will occur.

D. Static Electricity

Static electricity or surge voltage damages the LED Lighting Modules. Please keep the working process anti-static electricity condition to prevent the Lighting from destroying, as following.

- (1) Anyone who handles the unit should be well grounded.(earth ring or anti-static glove)
- (2) Anyone who handles the unit should wear anti-electrostatic working clothes.
- (3) All kinds of device and instruments, such as working table, measuring instruments and assembly jigs in your production lines should be well grounded.

E. Storage

The LED Lighting Modules must be stored to insert a package of a moisture absorbent material(silica gel) in a box.

F. Others

If over voltage which exceeds the absolute maximum rating is applied to LED Lighting Modules.

It will cause damage Circuits(that LED is included) and result in destruction.

Do not directly look into lighted LED with naked eyes.

Please use this product within 5 months, which is kept in its original packaging unopened when stocked



Legal and additional information.

About Samsung Electronics Co., Ltd.

Samsung Electronics Co., Ltd. is a global leader in technology, opening new possibilities for people everywhere. Through relentless innovation and discovery, we are transforming the worlds of TVs, smartphones, tablets, PCs, cameras, home appliances, printers, LTE systems, medical devices, semiconductors and LED solutions. We employ 286,000 people across 80 countries with annual sales of US\$216.7 billion. To discover more, please visit www.samsungled.com.

Copyright © 2014 Samsung Electronics Co., Ltd. All rights reserved. Samsung is a registered trademark of Samsung Electronics Co., Ltd. Specifications and designs are subject to change without notice. Non-metric weights and measurements are approximate. All data were deemed correct at time of creation. Samsung is not liable for errors or omissions. All brand, product, service names and logos are trademarks and/or registered trademarks of their respective owners and are hereby recognized and acknowledged.

Samsung Electronics Co., Ltd. 95, Samsung 2-ro Giheung-gu Yongin-si, Gyeonggi-do, 446-711 KOREA

www.samsungled.com

