

Chipsmall Limited consists of a professional team with an average of over 10 year of expertise in the distribution of electronic components. Based in Hongkong, we have already established firm and mutual-benefit business relationships with customers from, Europe, America and south Asia, supplying obsolete and hard-to-find components to meet their specific needs.

With the principle of "Quality Parts, Customers Priority, Honest Operation, and Considerate Service", our business mainly focus on the distribution of electronic components. Line cards we deal with include Microchip, ALPS, ROHM, Xilinx, Pulse, ON, Everlight and Freescale. Main products comprise IC, Modules, Potentiometer, IC Socket, Relay, Connector. Our parts cover such applications as commercial, industrial, and automotives areas.

We are looking forward to setting up business relationship with you and hope to provide you with the best service and solution. Let us make a better world for our industry!



# Contact us

Tel: +86-755-8981 8866 Fax: +86-755-8427 6832

Email & Skype: info@chipsmall.com Web: www.chipsmall.com

Address: A1208, Overseas Decoration Building, #122 Zhenhua RD., Futian, Shenzhen, China







# NOTES:

# I. MATERIALS AND FINISHES:

BODY - BRASS - GOLD PLATED (.000010" MIN.)
CONTACT - BRASS - GOLD PLATED (.000030" MIN.)
BULLET BODY - BERYLLIUM COPPER (STAMPED) - GOLD PLATED (.000030" MIN.)
BULLET CONTACT - BERYLLIUM COPPER (STAMPED) - GOLD PLATED (.000030" MIN.)

SLEEVE - BERYLLIUM COPPER - GOLD PLATED

INSULATORS - PTFE

#### 2. ELECTRICAL:

A. IMPEDANCE = 75 OHM, NOMINAL
B. FREQUENCY RANGE = DC TO 1.0 GHz
C. VSWR (RETURN LOSS) = 1.06 (30 dB) MAX

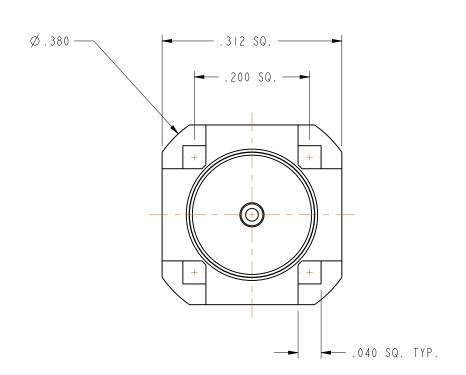
3. MECHANICAL:

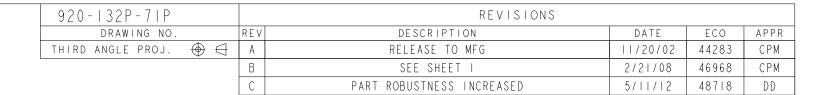
A. DURABILTIY = 500 CYCLES MIN.
B. TEMPERATURE RANGE = -65° C TO +165° C
C. ENGAGEMENT FORCE = 5.0 LBS MAX.
DISENGAGEMENT FORCE = 0.5 LBS. MIN.

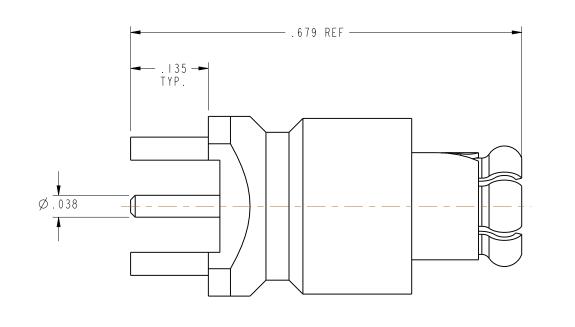
# 4. PACKAGING:

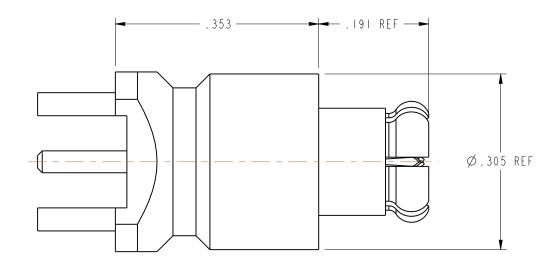
A. QUANTITY: SINGLE PACK

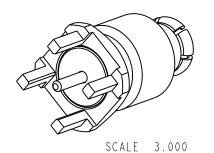
B. BAG TO BE MARKED: "AMPHENOL, 920-132P-71P, AND DATE CODE"

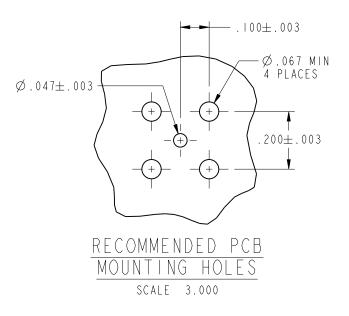












# **CUSTOMER OUTLINE DRAWING**

ALL OTHER SHEETS ARE FOR INTERNAL USE ONLY

UNLESS OTHERWISE SPECIFIED, DIMENSIONS ARE IN INCHES AND TOLERANCES ARE:  2 PLACE DECIMAL 3 PLACE DECIMAL ANGLES ±.015 (0,381 mm) ±.005 (0,127 mm) ± 1°	DRAWN C. McGRATH	DATE 11/6/02	TITLE	Amphenol RF Danbury, CT, USA
NOTICE - These drawings, specifications, or other data (I) are, and remain the property of Amphenol Corp. (2) must be returned upon request; and (3) are confidential and not to be disclosed to any person other than those to whom they are given by Amphenol Corp. The furnishing of these drawings, specifications, or other data by Amphenol Corp., or to any other person to anyone for any purpose is not to be regarded by implication or otherwise in any manner licensing, granting rights or permitting such holder or any other person to manufacture, use or sell any product, process or design, patented or otherwise, that may in any way be related to or disclosed by said drawings, specifications, or other data.  REFERENCE EAR# 638 GEN# ASSYFIO_AFI 615X-1810-700 SIMILAR TO: 920-100P-71P	ENGINEER MIKE HOYACK	DATE 11/6/02	AFI PCB W/ BULLET	Tainan, Taiwan Shenzhen, China
	APPROVED O. BARTHELMES	DATE 11/20/02		www.amphenolrf.com SCALE: 6.0:1 SHEET 2 OF 2
	CAD FILE 1:\AFI\920-132P-71P		code id dwg sizedrawing n	no. 120-132P-71P C