# DAN222, NSVDAN222

# Common Cathode Silicon Dual Switching Diode

This Common Cathode Silicon Epitaxial Planar Dual Diode is designed for use in ultra high speed switching applications. This device is housed in the SOT-416/SC-75 package which is designed for low power surface mount applications, where board space is at a premium.

## Features

- Fast t<sub>rr</sub>
- Low C<sub>D</sub>
- NSV Prefix for Automotive and Other Applications Requiring Unique Site and Control Change Requirements; AEC–Q101 Qualified and PPAP Capable
- These Devices are Pb–Free, Halogen Free/BFR Free and are RoHS Compliant

# **MAXIMUM RATINGS** (T<sub>A</sub> = $25^{\circ}C$ )

Rating	Symbol	Value	Unit
Reverse Voltage	V <sub>R</sub>	80	Vdc
Peak Reverse Voltage	V <sub>RM</sub>	80	Vdc
Forward Current	١ <sub>F</sub>	100	mAdc
Peak Forward Current	I <sub>FM</sub>	300	mAdc
Peak Forward Surge Current (Note 1)	I <sub>FSM</sub>	2.0	Adc

## THERMAL CHARACTERISTICS

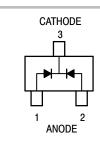
Characteristic	Symbol	Мах	Unit
Power Dissipation	PD	150	mW
Junction Temperature	TJ	150	°C/W
Storage Temperature Range	T <sub>stg</sub>	–55 to +150	°C

Stresses exceeding Maximum Ratings may damage the device. Maximum Ratings are stress ratings only. Functional operation above the Recommended Operating Conditions is not implied. Extended exposure to stresses above the Recommended Operating Conditions may affect device reliability. 1.  $t = 1 \ \mu S$ 

ON

# **ON Semiconductor®**

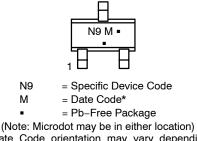
### http://onsemi.com





SC-75/SOT-416 CASE 463 STYLE 3

# MARKING DIAGRAM



\*Date Code orientation may vary depending upon manufacturing location.

# ORDERING INFORMATION

Device	Package	Shipping <sup>†</sup>
DAN222G	SC–75 (Pb–Free)	3000 / Tape & Reel
DAN222T1G	SC–75 (Pb–Free)	3000 / Tape & Reel
NSVDAN222T1G	SC–75 (Pb–Free)	3000 / Tape & Reel

+For information on tape and reel specifications, including part orientation and tape sizes, please refer to our Tape and Reel Packaging Specifications Brochure, BRD8011/D.

# DAN222, NSVDAN222

Characteristic	Symbol	Condition		Max	Unit
Reverse Voltage Leakage Current	۱ <sub>R</sub>	V <sub>R</sub> = 70 V	-	0.1	μAdc
Forward Voltage	V <sub>F</sub>	I <sub>F</sub> = 100 mA	-	1.2	Vdc
Reverse Breakdown Voltage	V <sub>R</sub>	I <sub>R</sub> = 100 μA	80	-	Vdc
Diode Capacitance	CD	V <sub>R</sub> = 6.0 V, f = 1.0 MHz	-	3.5	pF
Reverse Recovery Time	t <sub>rr</sub> (Note 2)	$I_F$ = 5.0 mA, $V_R$ = 6.0 V, $R_L$ = 100 $\Omega,I_{rr}$ = 0.1 $I_R$	-	4.0	ns

## **ELECTRICAL CHARACTERISTICS** ( $T_A = 25^{\circ}C$ )

2. t<sub>rr</sub> Test Circuit on following page.

# **TYPICAL ELECTRICAL CHARACTERISTICS**

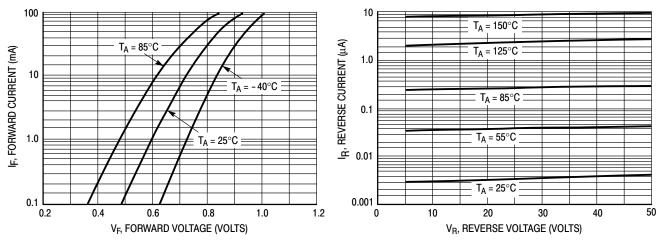
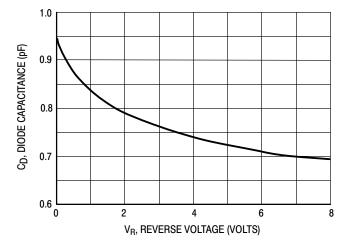


Figure 1. Forward Voltage

Figure 2. Reverse Current





# DAN222, NSVDAN222

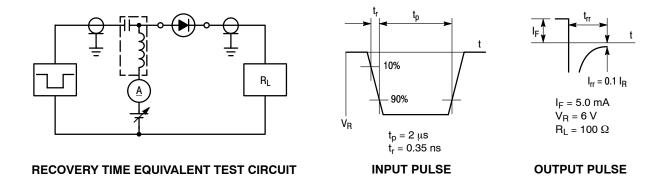
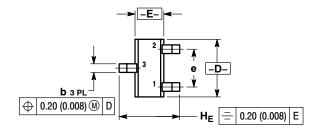
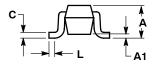


Figure 4. Reverse Recovery Time Test Circuit for the DAN222

### PACKAGE DIMENSIONS

**SC-75/SOT-416** CASE 463 ISSUE F





NOTES:

 DIMENSIONING AND TOLERANCING PER ANSI Y14.5M, 1982.

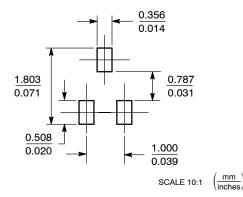
2. CONTROLLING DIMENSION: MILLIMETER.

	MILLIMETERS			INCHES		
DIM	MIN	NOM	MAX	MIN	NOM	MAX
Α	0.70	0.80	0.90	0.027	0.031	0.035
A1	0.00	0.05	0.10	0.000	0.002	0.004
b	0.15	0.20	0.30	0.006	0.008	0.012
С	0.10	0.15	0.25	0.004	0.006	0.010
D	1.55	1.60	1.65	0.059	0.063	0.067
Е	0.70	0.80	0.90	0.027	0.031	0.035
е	1.00 BSC		0.04 BSC			
L	0.10	0.15	0.20	0.004	0.006	0.008
HE	1.50	1.60	1.70	0.061	0.063	0.065

STYLE 3: PIN 1. ANODE 2. ANODE

3. CATHODE

#### SOLDERING FOOTPRINT\*



\*For additional information on our Pb–Free strategy and soldering details, please download the ON Semiconductor Soldering and Mounting Techniques Reference Manual, SOLDERRM/D.

**ON Semiconductor** and **ON** are registered trademarks of Semiconductor Components Industries, LLC (SCILLC). SCILLC owns the rights to a number of patents, trademarks, copyrights, trade secrets, and other intellectual property. A listing of SCILLC's product/patent coverage may be accessed at www.onsemic.com/site/pdf/Patent-Marking.pdf. SCILLC reserves the right to make changes without further notice to any products herein. SCILLC makes no warranty, representation or guarantee regarding the suitability of its products for any particular purpose, nor does SCILLC assume any liability arising out of the application or use of any product or circuit, and specifically disclaims any and all liability, including without limitation special, consequential or incidental damages. "Typical" parameters which may be provided in SCILLC data sheets and/or specifications can and do vary in different applications and actual performance may vary over time. All operating parameters, including "Typicals" must be validated for each customer application by customer's technical experts. SCILLC does not convey any license under its patent rights of others. SCILLC products are not designed, intended, or authorized for use as components intended to support or sustain life, or for any other application in which the failure of the SCILLC product could create a situation where personal injury or death may occur. Should Buyer purchase or use SCILLC products for any such unintended or unauthorized application, Buyer shall indemnify and hold SCILLC and its officers, employees, subsidiaries, affiliates, and distributors harmless against all claims, costs, damages, and expenses, and reasonable attorney fees arising out of, directly or indirectly, or indirectly, any claim of personal injury or death associated with such unintended or unauthorized use, even if such claim alleges that SCILLC was negligent regarding the design or manufacture of the part. SCILLC is an Equal Opportunity/Affirmative Action Employer. This literature is subject to all appli

#### PUBLICATION ORDERING INFORMATION

#### LITERATURE FULFILLMENT:

Literature Distribution Center for ON Semiconductor P.O. Box 5163, Denver, Colorado 80217 USA Phone: 303-675-2175 or 800-344-3860 Toll Free USA/Canada Fax: 303-675-2176 or 800-344-3867 Toll Free USA/Canada Email: orderlit@onsemi.com N. American Technical Support: 800–282–9855 Toll Free USA/Canada Europe, Middle East and Africa Technical Support:

Phone: 421 33 790 2910 Japan Customer Focus Center Phone: 81–3–5817–1050 ON Semiconductor Website: www.onsemi.com

Order Literature: http://www.onsemi.com/orderlit

For additional information, please contact your local Sales Representative