EBV Seminar June 2007

Freescale 8-bit Products Overview and Wireless Networking






Presenter: Moshe Levy

Wireless Networking using the HCS08

- ► Freescale Semiconductor
- 8-bit Microcontrollers
 8/32 bit Controller Continuum
- Development Tools OverviewDiscovery Kit
- ZigBee SolutionsNext generation PiP








- For the first time: True 8 bit to 32 bit Processor Continuum
- Wide range of competitive **low power/low cost** 8 bit MCUs which fit to your application.
- Comprehensive, free/low cost, easy to use development tools - Fast Track
- Full ZigBee solution hw/sw including ZeeStack, BeeKit, SiP and PiP



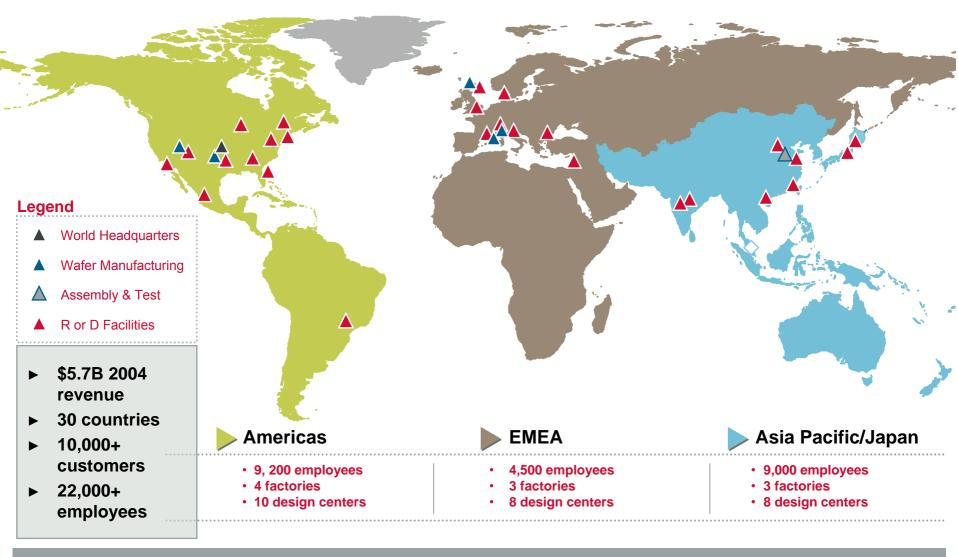


Freescale Semiconductor



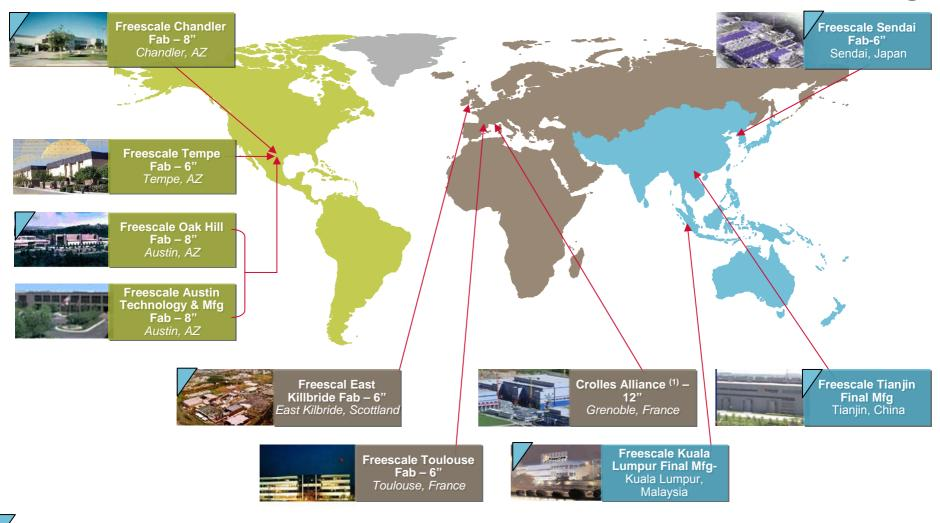


Operating Around the World





Internal Worldwide Manufacturing



Designates 8bit Manufacturing Sites

Note: Freescale also uses external manufacturing sites such as TSMC



Freescale's Business Groups



- Platforms for cellular handsets & other products
- Baseband • components
- Application processors
- **RF** components ٠
- Software solutions



- PowerQUICC™ communications processors
- PowerPC^{® (1)} processors
- DSPs
- RF devices
- Network multimedia & connectivity
- SemiCustom ASICs



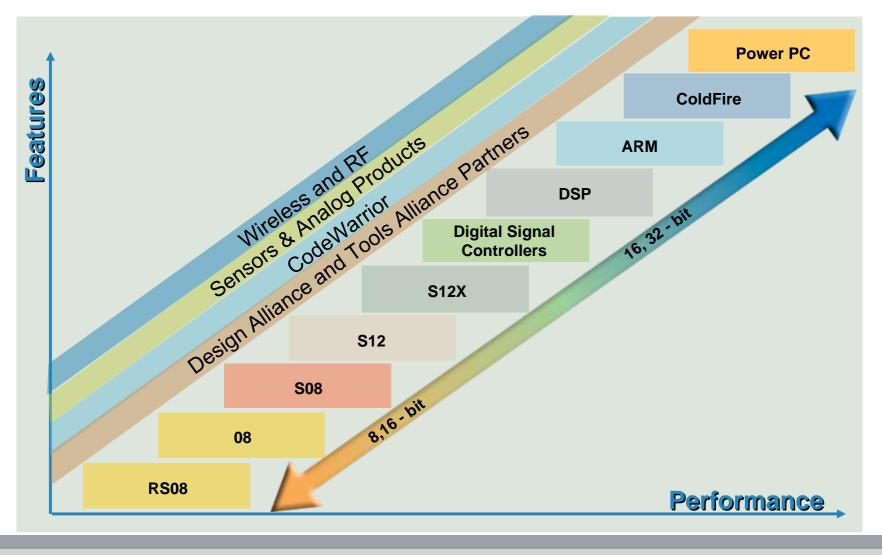
Products Group

- Microcontrollers ٠
- Embedded ٠ microprocessors
- Analog & mixed-signal integrated circuits
- Sensors
- Digital Signal Controllers

(1) The "PowerPC" name is a trademark of IBM Corp. and is used under license.



Freescale's Embedded Processor Continuum



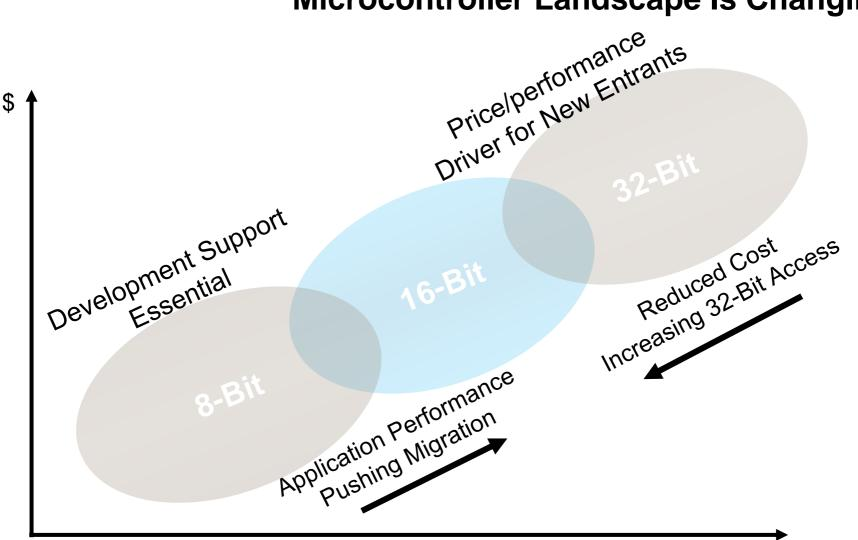


8-bit to 32-bit Controller Continuum





Microcontroller Landscape Is Changing



PERFORMANCE



Freescale MCU Portfolio Positioned for Growth

16-bit Targeting Special Applications


- S12 and S12X showing strong growth in automotive
- Low-End 8-bit
 9S08QG delivers more for less
 Digital signal controllers delivering motor control solutions
- RS08KA2 targets the sub 50¢ level

Reinforcing

\$

 CodeWarrior[®] 5.0 sets new bar for ease-ofuse





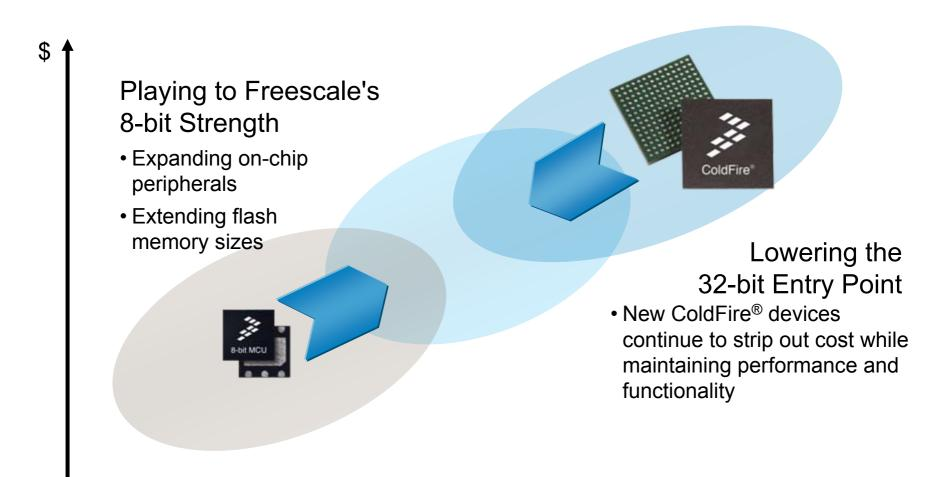
Adding Muscle to ColdFire[®] Control – Connectivity – Security

- First 32-bit MCUs for singlechip Ethernet and USB-OTG
- 32-bit performance at 16-bit price widens entry point

PERFORMANCE



32-bit Performance Becoming More Accessible

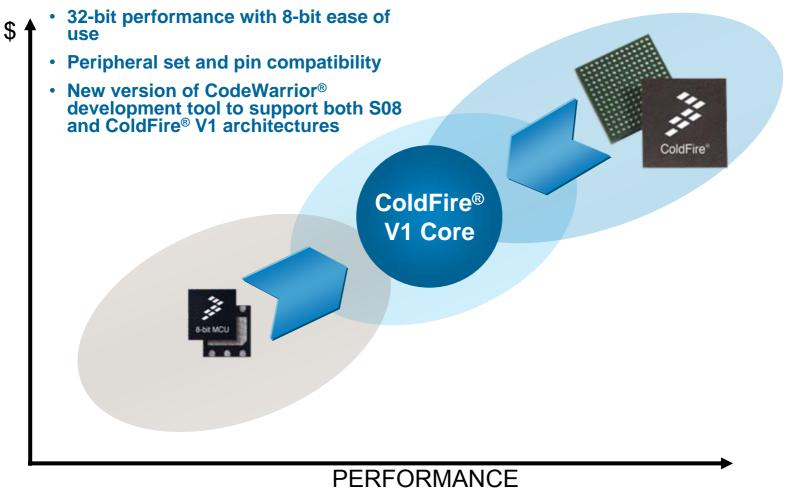


PERFORMANCE



ColdFire® V1: Controller Continuum Missing Link

Industry's First 8/32-bit Compatible Architectures





Freescale 8-Bit MCUs in Consumer and Industrial

Global Leadership	Portfolio
Freescale a leading supplier of 8-Bit MCUs to the consumer and industrial market.	 Broadest portfolio & still expanding with innovative, cost-effective, and easy to use products for a wide range of 8-bit applications. include HCS08, HC08, and RS08
Long-term Presence	Services and Support
 We know Consumer and Industrial requirements. We've been delivering since 1950s 	Freescale is partnered and supported by leading global providers of software tools, emulators, compilers, drivers and services.
Performance	Cost Effective
 Freescale's Consumer and Industrial MCUs are high performance Our technology is improving battery life in portable devices and making home entertainment, appliances, and PC peripherals more intelligent, reliable, and connected. 	Freescale's MCUs are cost competitive.



Freescale's 8-bit Cores

The HC08 Core

- Industry workhorse with an impressive array of peripherals analog, timers, communications protocols (CAN, LIN, RF, USB), & communication modules in SPI, SCI (UART), IIC
- Designed for programming in C efficient, modular coding
- Strong memory protection features in COP, LVI, POR
- .50µ technology

► The HCS08 Core

- Optimized for *extreme operating economy* multiple stop modes, along with wait & standby
- Designed for programming in C efficient, modular coding
- High performance up to 50 MHz CPU, 25 MHz Bus
- Utilizes .25µ 3rd generation embedded Flash technology
- · Outstanding memory security and protection features including POR, LVI,
- On-chip In-circuit emulation and background debug mode

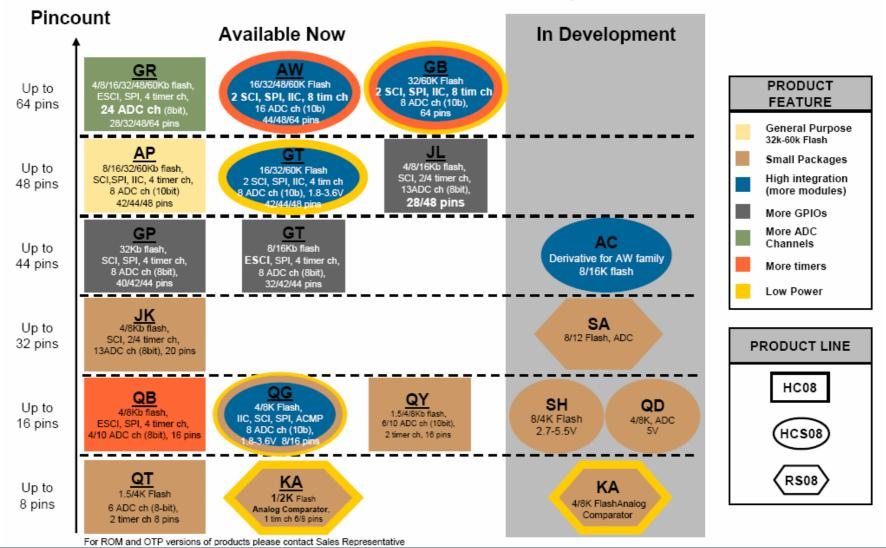
► The RS08 Core

- Designed specifically for small pin-count, low memory devices
- Efficient and cost-effective for *ultra low-end applications* 30% smaller than HCS08

Note: HC08, HCS08, & RS08 are all code compatible to Freescale legacy HC05 core.



8-Bit Family Portfolio & Roadmap





Freescale's Expanding 8-bit Portfolio New Products in 2006

MC9S08AW60	60K, 32K, 16K flash options, 5V General Purpose	
MC908LV8	Low-end LCD	
MC908JL16	Upward expansion to existing JL Family	
MC9RS08KA	Introduction of RS08 core, ultra-low end	
MC08LT8	Low-end remote control	
MC908EY16A	Next generation to existing EY Family	
MC9S08GBxxA	Next generation to existing GB family	
MC9S08GTxxA	Next generation to existing GT Family – adds 8K option and more RAM at low end	
MC9S08QD4	5V general purpose	
MC908JR12	Integrated 27 MHz RF	



Products–General Purpose

High Integration/General Purpose			
MC9S08GB –1.8V to 3.3V operation MC9S08GT – Smaller packages and fewer timers than GB.	Communications and low voltage functionality for use in a wide range of general purpose applications. Often used in combination with Zigbee TM technologies.		
MC9S08AW – 2.7V to 5.5V operation	High end functionality ideally suited for large appliances, motor control, automotive applications.		
High Resolution Analog			
908AP	Mid-range appliance devices		
908GR	High Resolution analog with 24 channel ADC		
Mid-range pin count			
MC908JL/JK MC908QC MC908QB	Mid-range I/O and memory in small footprint with analog resolution, timers, and communications for motor control, small appliances, industrial control		



Small Package Devices

Most new designs use the RS08/S08 devices.

MC9RS08KA	Lowest end MCU, based on RS08 (1.8V to 5.5V)	
MC9S08QG	Highly integrated, 1.8V to 3.3V compatible with MC9RS08KA	
MC9S08QD 2.7V to 5.5V upwardly compatible from MC9RS08KA		

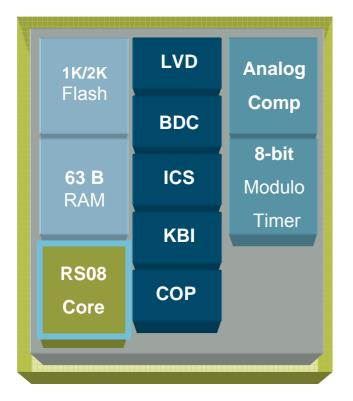
MC908Q family devices provide solid functionality in a variety of low pin count packages

MC908QT	Base Q device with 8-pin packages – 10-bit ADC	
MC908QY	Based Q devices 16-pin packages – 10-bit ADC	
MC908QB	Larger memory sizes, more ADC channels (10), more timer channels, SCI, and SPI	
MC908QC	Larger memory (up to 16K Flash), 2 nd independent timer, larger pin count options (up to 28 pins)	





MC9RS08KA



MC9RS08KA2 MC9RS08KA1

- Supply Voltage / Performance
 - 1.8-5.5V
- Core
 - RS08 Core
- Memory
 - 1K/2K Flash
 - 63 B RAM

Analog Comparator

- Full rail-to-rail supply operation
- Can operate in STOP mode

• Features/ Benefits

- Integrated Clock Source (ICS) up to 10MHz internal bus operation with 2% deviation over full temperature and voltage range
- Computer operating properly feature (COP)
- 8-bit Modulo Timer, Auto wakeup
- 3 / 5 channel keyboard interrupt (KBI)
- LVD (low voltage detect) with reset or stop wakeup
- External Vpp required for Flash programming
- Fast Track Development Tools
 - DEMO9RS08KA2 and Fast Track CodeWarrior v5.1
- Packaging
 - 6 pin DFN, 8 pin NB-SOIC, 8 pin PDIP
- Target Applications:
 - Small appliance, toys, simple analog comparator / simple logic replacement, HB-LED



9S08QD4

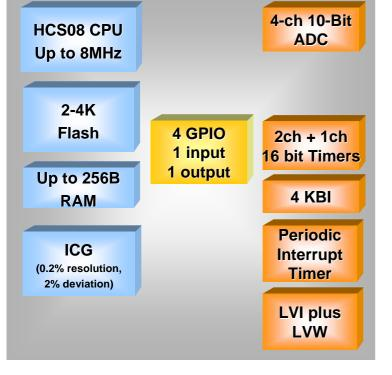
(Low Cost, 8pin, S08)

Key Features/Benefits



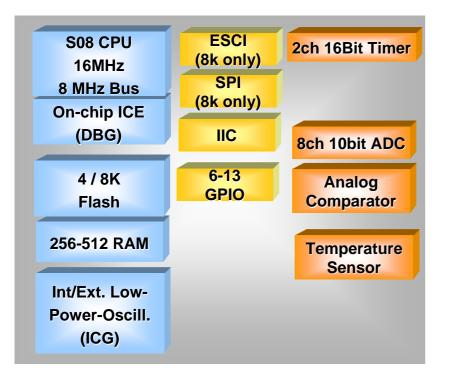
- 4MHz bus @3.0 V ±10%, 8MHz bus @5.0 V ±10%, -40 to 105C
- Core
 - S08 Core
- Memory
 - 2-4K FLASH, 256 RAM
- Features/ Benefits
 - Precision trimming Internal Clock Source provide 0.2% resolution with 2% deviation for full operating temperature and voltage
 - 1 one-channel and 1 two-channel 16-bit Timer with selectable IC, OC, or PWM
 - Computer Operating Properly and LVI with selectable trip point
 - 4 ch, 10-bit Analog to Digital Converter
 - 4 x Keyboard Interrupts
 - Port : 4GPIO, 1 output, 1 input. Slew rate selection is available for all output pins.
 - COP
- Available Packages
 - 8 pin SOIC narrow body, 8 pin PDIP
 - Pin compatible to 9S08QG8/4 & 9RS08KA2 (8-pin)
- Development Tools/ Documentation
 - H/W: Standard MMEVS, MMDS
 - S/W: The existing CodeWarrior tool suite
- Target Applications:
 - DC Fan, CDI, general purpose





8 pin SOIC narrow body, 8 pin PDIP MC9S08QD4CSC \$0.69/1kpcs

MC9S08QG8 / QG4



16 pin QFN, TSSOP, PDIP 8 pin DFN, SOIC, PDIP MC9S08QG4CPAE \$0.89/1kpcs

Key Features/Benefits

Supply Voltage 1.8V - 3.6V, -40C to +125 C Core 16MHz HCS08 Core/ 8MHz Bus Frequency Memory 4kB - 8kB Flash/ 256B - 512B RAM Communications ESCI, SPI, IIC **Features/ Benefits** 8MHz Internal @ 1.8V - 3.6V Flash Read/Write @ 1.8V Internal Osc (2% Precision over temperature & frequency) On-chip ICE (DBG) Background Debug Controller (BDC) 2-ch, 16-bit, IC/ OC, or PWM COP, 10-bit ADC, ICS with FLL, LVI, RTI Up to 13 GPIO Power Saving Modes

On-chip temperature Sensor Pincompatibility to 9S08QD4 & 9RS08KA2 (8-pin)

Available Packages

16-pin SOIC/TSSOP/PDIP 8-pin DFN/SOIC/PDIP

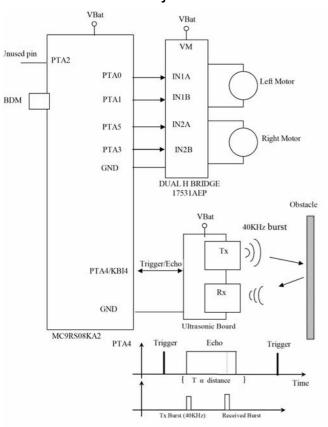
Target Applications:

Electronic power meters, Sensors, Wireless comm. Home appliances, Security systems, etc...



KA2 Anti-Crash Robot

The KA2 Anti-Crash Robot is a toy robot that moves by itself and is able to avoid obstacles changing its direction when it approaches an object



	MC9RS08KA2	KA2 Robot
1/0	6	5
Flash	2K	439 Bytes
RAM	64 bytes	9 bytes
Analog	1	-
Comparator	5	4
KBI	5	
Bus Clock	Up to 10 MHz	8MHz
MTIM	1	1
RTI	1	1
Package	8 SOIC 6 DFN 8DIP	8 SOIC





Other applications:

- Distance measurement can be used in an ultrasonic automotive backup warning system.

- Small handheld devices



MC9S08AW60/32/16 – Feature Set

Features

Memory

- 16 64 k Flash, capable of EEPROM emulation
- 1k 2k bytes of RAM

Internal Clock Generator (ICG)

- Up to 20 MHz bus
- · FLL with 8 software selectable multipliers
- · On-chip oscillator Requires no external components
- Bus clock divider with 8 software selectable settings
- Separate self-clocked source for real time interrupt
- 0.5% typical. 2% accuracy over full operating range

Serial Communication

• IIC (synchronous), SPI (synchronous), and 2 SCI (asynchronous)

► Timers

- 6 channel Timer/PWM Module (TPM)
- 2 channel Timer/PWM Module (TPM)

► Analog Modules

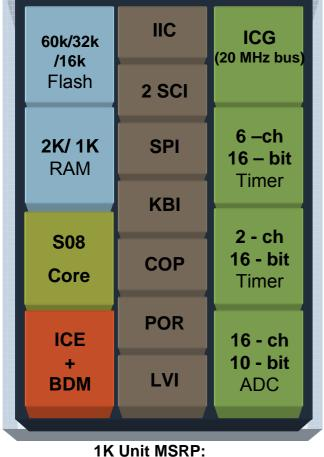
- 16 ch, 10 bit Analog-to-digital converter
- Enhanced LVD

Development Tools

On chip ICE and BDM

► Available Packages- 64 QFP, 64 LQFP, 48 QFN, 44 LQFP





1K UNIT MSRP: MC9S08AW60 \$5.83 MC9S08AW32 \$4.62 MC9S08AW16 \$4.07 **MC9S08AWxx Target Applications**

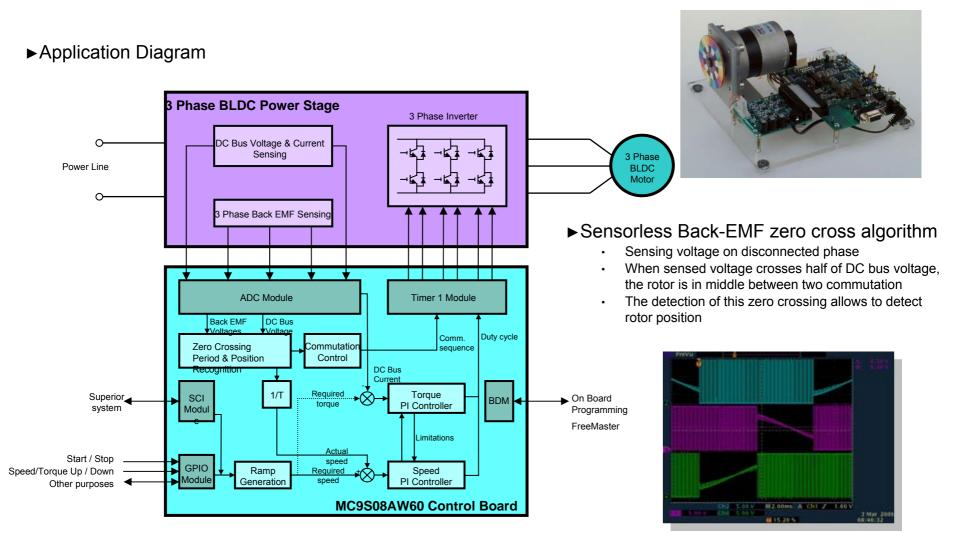
 Home Appliance
 Kitchen Appliance
 Automotive
 LIN Applications

Industrial control
 Security system
 Lighting control

Many other general market applications OUR CUSTOMERS' IMAGINATION IS THE ONLY LIMIT!



Sensorless BLDC Motor Control using MC9S08AW60






MC9S08LC60

Features / Benefits

- Supports LCD
 - 3 and 5 V glass
- LCD Segment Offerings
 - 4/3 x 32/33
 - 4/3 x 40/41
 - 4/3 x 42/43
- Enhanced EEPROM emulation
- Internal clock generation (ICG)
 - FLL generates 8 MHz to 40 MHz
 - Up to 20 MHz bus rates
 - IRG: Two controlled clock sources
 - Option of external RC, external clock, crystal or resonator or trimmable internally generated clock
 - Configurable two timer/pulse-width modulators for PWM
- Supply Voltage / Performance
 - 1.8 3.6 V operation
 - -40 to 85°C operation

Core

- 40 MHz HCS08 core
- 20 MHz bus frequency
- Memory
 - · 60K Flash, 4K RAM
- Communications
 - SCI, two SPI modules, IIC bus module up to 100 kbps
 - 12-bit ADC w/ internal reference voltage
- Packages
 - 18 to 24 LQFP, 80 LQFP



ast updated February 19, 2007.



Remote Control

- MC9S08RG
- MC9S08RE
- MC9S08RD
- MC9RS08KA
- MC08LT

► USB

- MCHC908JW USB 2.0 Full-speed
- MC908JB USB 1.1

► LCD

- MC908LJ 4 x 32 LCD
- MC908LV 4 x 24 LCD
- MC9S08LC 4 x 40 segmentbased LCD New

Market Focused Devices

- MC9S08R Family devices include a Carrier Module Timer specifically for remote control devices (see AN3053)
- Reference design available for low-end remote control on the MC9RS08KA (see DRM081)





CAN

- MC908AS
- MC908AZ
- MC908GZ
- MC9S08DZ/DV New
- ► LIN

(Local Interconnect Network)

- MC908EY
- MC908QL-incorporate the SLIC module
- MC908GR
- Integrated RF
 - MC908RF
 - MC9S08JR

Industrial Communications

 CAN protocol use is expanding rapidly into factory automation, industrial machine control, measurement systems, and building controls.







Fast Track CodeWarrior v5.1 Tools

- Fast, Easy, Simple Fast Track
- CodeWarrior v5.1 tools remove the complication of using powerful software
- CodeWarrior is an intricate advantage to using Freescale's 8-bit products
 - Create projects based on your needs—simple projects (e.g. absolute assembly) to complex multi-developer projects
 - Keep the *focus on the value-added* portion of the application (initialization code and drivers are configured and automatically generated for your application)
 - **Speed!** Keep projects on time and on budget to meet the end-application market window (e.g. port your application to a larger and/or newer derivative with a few clicks)





Design Tools - Hardware

► Demonstration Board – MSRP \$25 to \$75

- · Basic user I/O functions to test application code
- · Most MCU pins are available via I/O headers for easy expandability
- CodeWarrior™ Special Edition included
- Most recent boards include USB-to-BDM connection on the board (No need for USBMULTILINKBDM)

Evaluation Board – MSRP \$75 to \$250

- Prototyping area for custom interfacing
- Selectable MCU modes of operation

Cyclone Pro – MSRP \$495


- · Real-time, in-circuit flash programmer and debugger
- USB, Serial, and Ethernet programmer and debugger

USB Multilink – MSRP \$99


 Multilink cable handles the proper powering sequences and programming / debugging routines.

In-Circuit Emulator (FSICE) – MSRP starts at \$1495

- Cost effective programming
- Device-specific emulation module
- Device-specific target cable
- For HC08 only HCS08 has on-chip ICE& RS08 has on-chip background debugging













Spyder - Smallest BDM tools in the market

1) USB Connection:

USB Device Connector for connection to host PC; Full Speed USB Standard A Device Connector



Dimensions ≈ 25 mm x 15 mm x 75 mm

2) Target Device:

Initial tool will be populated with socketed S08QG8 (8pin PDIP). Can be swapped out for any 8pin PDIP (R)S08 device.

<u>3) Header Pins:</u> A provision for a header connector with all of the microcontroller signals bonded out (8signals).

4) 6pin BDM Connector & Cable: Allows connection to target application boards for (R)S08KA2, QD, QG devices not in 8pin PDIP Package.



Benefits of using the On-Chip Real-Time ICE with HCS08

Reduces interconnect by putting ICE inside

- Capture buffers, comparators, and logic are becoming much smaller than bonding pads
- Full access and debug even in very tight spaces
- ► Eliminates timing, loading, and drive issues
 - Target IS the actual MCU not just an emulated equivalent
 - Capture buffer and logic are the same as the target MCU so no marginal timing
- Emulate at full target speed and with all target circuitry including crystal components
- No issues with temperature or voltage
- Eliminates expensive external emulator box and interconnect



Broad Third Party Tool Partners

► Compilers

• Avocet Systems, BP Micro, Bytecraft, Cosmic, IAR, Imagecraft, TASKING

► Emulators/BDM

• iSYSTEMS, Lauterbach, Noral, P&E Micro, SofTec

► Eval Boards

• Axiom, Avnet, Future, Beta Control, Dipl. Ing., Elektronikladen, Hitex, New Micros, Oztechnics P/L, Prometero S.r.I., Softec, Technological Arts

► RTOS & Misc Debug/Simulation

• Metrowerks, Avocet, CMX, Cosmic, PE Micro, NOICE

Gang Programmers

 BP Micro, Data I/O, Lloyd Research, Promik, System General Corporation, Xeltek

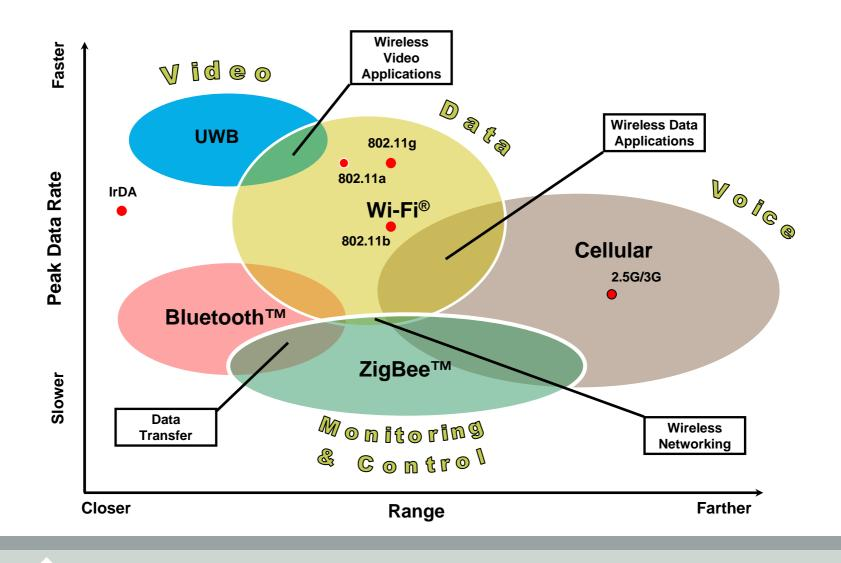


ZigBee





Short Range Wireless Technologies





Wireless Standards Compared

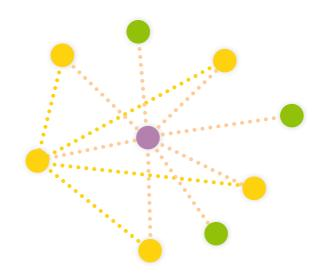
Feature(s)	IEEE 802.11b Wi-Fi	IEEE 802.15.3 Bluetooth	IEEE 802.15.4 ZigBee
Power Profile	Hours	Days	Years
Complexity	Very Complex	Complex	Simple
Nodes/Master	32 7		64000
Latency	Enumeration upto 3 seconds	Enumeration upto 10 seconds	Enumeration 30ms
Range	100 m	10m	70m-300m
Extendability	Roaming possible	No	YES
Data Rate	11Mbps	1Mbps	250Kbps
Security	Authentication Service Set ID (SSID)	64 bit, 128 bit	128 bit AES and Application Layer user defined



What is ZigBee?

ZigBee Value Propositions

- Addresses the unique needs of most remote monitoring and control network applications
 - Infrequent, low rate data
- Enables the broad-based deployment of wireless networks with low cost & low power solutions
 - Supports peer-to-peer, star and mesh networks
- Supports applications with low-power requirements
 - Months to Years of Battery Life
- Provides a business environment that supports deployment of these applications
 - Profiles for Interoperability
 - Reduced Cost of Entry compared with other Wireless standards



- Network coordinator
- Full Function node
- Reduced Function node
- ---- Communications flow
- ••• Virtual links



ZigBee network Topologies

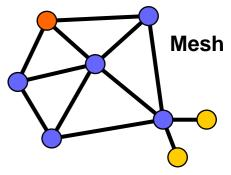
►Addressing

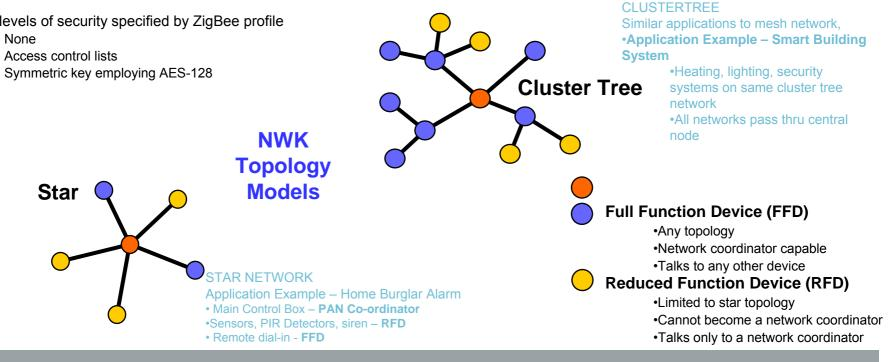
- All devices have 64-bit addresses
- Short 16-bit addresses can be allocated
- Addressing modes:
 - Network + device identifier (star) .
 - Source/destination identifier (peer-peer)
- Two channel access mechanisms
 - Beacon-enabled network
 - Non-beacon network
- ► Three levels of security specified by ZigBee profile

MESH NETWORK

Application Example - Hotel system

- · Central hub at front desk (PAN coordinator)
- Can remotely configure power,
- temperature.etc (FFD)
- Door entry via rf card RFD





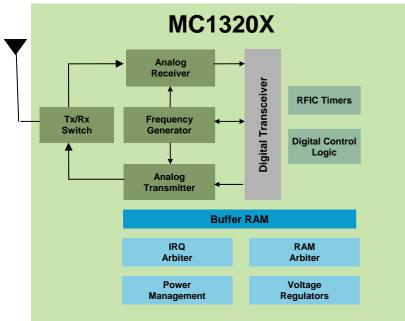


ZigBee Solutions – Hardware





MC1320X Overview



► Software compatible to the MC1319X

- Proprietary Applications using SMAC
- IEEE® 802.15.4 Compliant Modem
- ZigBee Compliant Platform
- Millennial Net Meshscape
- ► Availability
 - In production

Overview	2.4 GHz Transceiver with integrated Tx/Rx switch		
RF Component Count (No Controller)	9 external components: 6 caps, 1 inductor, 1 balun, 1 crystal		
Network Support	Point-to-Point, Star, Cluster Tree and Mesh		
Connection to controller	4-wire SPI		
Low Power Modes	Off, Hibernate (1mA), Doze (3mA), and Idle (40mA)		
Sensitivity	Up to -92 dBm		
Power Output	-27 dBm to +4 dBm		
GPIO	7		
Operating Voltage	2.0 to 3.4 V		
Operating Temp	-40º to +85ºC		
Package	5x5x1 mm 32-pin QFN (Meets RoHS requirements)		

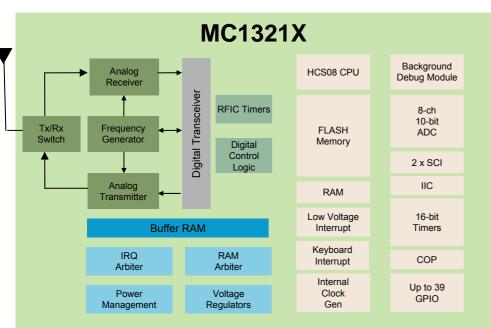


MC1320X Transceiver Family

	MC13201	MC13202	MC13203			
Overview	Low cost 2.4 GHz transceiver	IEEE 802.15.4 Compliant	ZigBee-Ready 2.4 GHz			
	for proprietary applications 2.4 GHz transceiver		transceiver			
	Buffered transmit and	Buffered transmit and receive data packets for use with low cost MCUs				
	Low compor	ent count reduces complexity	and cost			
	Program	Programmable clock output available to MCU				
Network Topology	Point-to-Point and Star	Peer-to-Peer, Star and Mesh				
Software	Simple MAC (SMAC)	IEEE 802.15.4 MAC or non-F8W ZigBee Stack	F8W ZigBee Stack			
Transfer Mode	Packet Packet and Streaming					
Throughput	250 Kbps, O-QPSK Modulation, DSSS Energy Spreading Scheme					
Tx/Rx Switch	Integrated on-chip					
Low Power Modes	Off, Hibern	ate (1µA), Doze (3µA), and Idle	e (40 μ A)			
Sensitivity	-91 dBm	-92 (dBm			
Power Supply		2.0 to 3.4 V				
MCU Support	8-bit MCU, ColdFire, S12, DSC	HCS08, ColdFire (Feb.)	HCS08, ColdFire (Sept.)			
MCU Interface		SPI Interface to MCU				
Power Output	-27 dBm to +4 dBm (software selectable)					
Operating Temp	-40º t	-40º to +85ºC Operating Temperature				
Package	5x5x1 mm 32-pin QFN (Meets RoHS requirements)					
10K SRP USD	\$2.35	\$2.75	\$3.28			



MC1321X Overview



► Software compatible to the MC1319X

- Proprietary Applications using SMAC
- IEEE® 802.15.4 Compliant Modem
- ZigBee Compliant Platform
- Millennial Net Meshscape
- ► Availability
 - In production

Overview	2 nd Generation ZigBee platform with 2.4 GHz Transceiver and MC9S08GT Family 8-bit MCU
Component Count	10 external components: 7 caps, 1 inductor, 1 balun, 1 crystal
Network Support	Point-to-Point, Star, Cluster Tree and Mesh
Sensitivity	-92 dBm
Power Output	-27 dBm to +4 dBm
Memory	Up to 60 KB FLASH, 4 KB RAM
Low Power Modes	4-RF (Off, Hibernate, Doze, Idle) and 4-MCU (Run, Wait, STOP2, STOP3)
I/O	Up to 39 GPIO, 8-channel 10-bit ADC, 9 Timers, 2 SCI, IIC, LVI, ICG, COP
Operating Volt.	2.0 to 3.4 V
Operating Temp	-40º to +85ºC
Package	9x9x1 mm 64-pin LGA Meets RoHS requirements



MC1321X SiP Family

	MC13211	MC13212	MC13213/214			
Overview	2.4 GHz Transceiver with Integrated GT16 MCU	IEEE 802.15.4 Compliant 2.4 GHz Transceiver with Integrated GT32 MCU	ZigBee-ready 2.4 GHz Transceiver with Integrated GT60 MCU			
	Integrated 2.4 GHz Trans	sceiver with Tx/Rx switch and	HCS08 GT Family MCU			
	Low power modes fo	r months to years of battery p	owered applications			
	Ultra low com	ponent count reduces comple	xity and cost			
Network Topology	Point-to-Point and Star	Peer-to-Peer, Star and Mesh				
Software	Simple MAC (SMAC)	IEEE 802.15.4 MAC or non-F8W ZigBee Stack	F8W ZigBee Stack			
Transfer Mode	Packet and Streaming					
Throughput	250 Kbps, O-QPSK Modulation, DSSS Energy Spreading Scheme					
Low Power Modes	4-RF (Off, Hibernate, Doze, Idle) and 4-MCU (Wait, STOP1, STOP2, STOP3)					
Sensitivity	-92 dBm					
Operating Voltage		2.0 to 3.4 V				
FLASH Memory	16 KB FLASH, 1 KB RAM	32 KB FLASH, 2 KB RAM	60 KB FLASH, 4 KB RAM			
I/O	Up to 39 GPIO, 8-char	nnel 10-bit ADC, 4 Timers, 2 SO	CI, IIC, LVI, ICG, COP			
Power Output	-27 dBm to +4 dBm (software selectable)					
Operating Temp	-40° to +85°C Operating Temperature					
Package	9x9x1 mm 64-pin LGA (Meets RoHS requirements)					
Minimum CodeWarrior Version	CodeWarrior 16KB Special Edition	CodeWarrior 32K SE Upgrade	CodeWarrior 64K SE Upgrade			
10K SRP USD	\$3.61	\$3.94	\$4.32 / \$4.85			



ZigBee Family Comparison

	MC13192	MC13202	MC13213
Package Size	25 mm ² 5x5x1 mm	25 mm² 5x5x1 mm	81 mm² 9x9x1 mm
8-bit MC9S08GT60 Package Size	49 mm² 7x7x1 mm	49 mm² 7x7x1 mm	Internal
Platform External Part Count for 50ohm Single-Ended Output (antenna not included)	17 (includes MCU & bypass cap)	11 (Includes MCU & bypass cap)	10 (includes bypass cap)
Integrated Tx/Rx Switch	No	Yes	Yes
Sensitivity	-92 dBm	-92 dBm	-92 dBm
Total Solution Size (antenna not included)	300 mm ² 250 mm ²		200 mm ²
Silicon Cost (2006 10K SRP USD)	\$6.10	\$6.28	\$4.32
External Component Cost USD (antenna not included)	\$1.06	\$0.77	\$0.77







MC1322x -single-chip ZigBee® Platform in Package™

- Ultra-low-power consumption
 - Onboard buck converter for ultra-low-power applications
- TurboLink technology delivering up to 10X data
 - Switch automatically between the IEEE 802.15.4 protocol and TurboLink

MC1322x PiP solution features

- IEEE 802.15.4 transceiver
- 32-bit processor capable of running up to 26 MHz
- All RF tuning components and balun are contained within the MC1322x package,
- · Hardware accelerator and security
- Dual 12-bit analog-to-digital converters
- Multiple serial ports and peripherals
- Onboard ROM, containing device drivers and a fully compliant IEEE 802.15.4 MAC
- RAM and flash memory for cost-sensitive wireless applications
- Availability: 4Q 2007

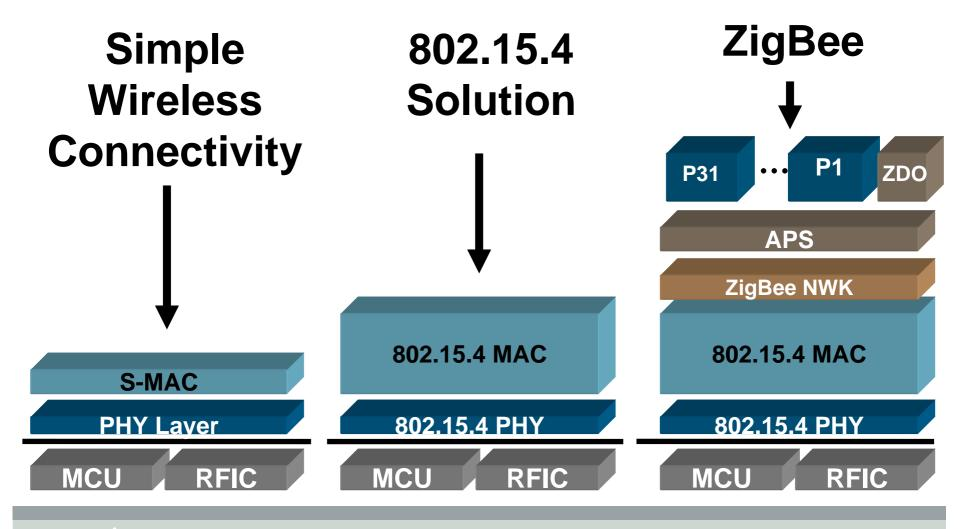


ZigBee Solutions – Software





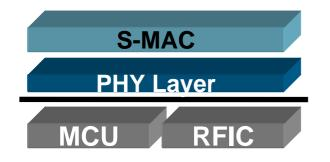
Multi-Offering Approach with 802.15.4 / ZigBee





Proprietary Solutions (SMAC)

Simple Wireless Connectivity



- ► Features Highlights
- Portfolio's Lowest Cost Solution
- Ease of Use
 - Uses Simple Media Access Controller Software (SMAC)
 - Only 16 Primitives
 - Requires Less than 2.5K bytes of Memory
 - ANSI C Source Code Provided
- ► Flexibility
 - Generic SPI Targets any MCU
 - Provides Migration Path to ZigBee
- Target Applications
- Point to Point and Star Networks
- Ultra Low Power Requirements
- Ultra Low Memory Requirements
- Processors supported
 HCS08, HC12, DSC, ColdFire



IEEE 802.15.4 Standard-Based Proprietary

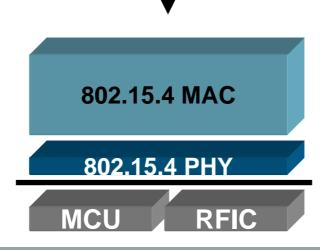
Hardware Features ▶802.15.4 PHY Compliant

- MC13192/3 Transceiver
- Supports Packet and Streaming Mode
- Compliant to all RF Specs

► Targets the HCS08GT60

Target Applications

Mesh/Clustertree NWKs
Robust Communication and Timing Critical Protocol
NWK Standard not needed
Interoperability not needed



802.15.4

Solution

Software Features

▶802.15.4 MAC Compliant

- Standardized Communication
 Protocol
- Supports Beaconed and Non-Beaconed NWKs
- GTS, 128 AES Encryption
- Co-existence Mitigation Algorithm CSMA-CA
- Mesh & Clustertree NWKs
- ► Option to Remove Unnecessary Features to reduce code size
- ► Provided in Object Code

Processors Supported ► HCS08, ColdFire (Feb/Mar)



Fully Compliant ZigBee

Features Highlights

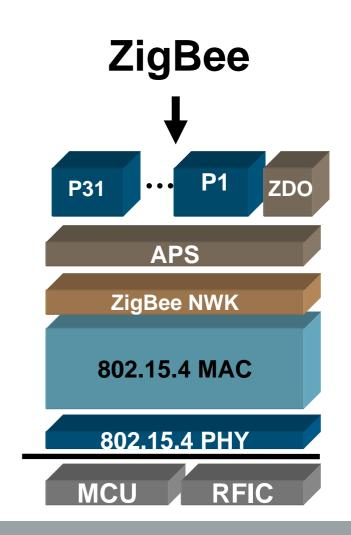
- ZigBee Compliant Platform
- Complete Wireless Networking Standard – from Antenna to API
- Wireless Embedded or Dongle Options

Target Applications

- Mesh & Clustertree NWKs
- Established Routing Algorithm
- Network Recovery and Healing
- Device Interoperability

Processors Supported

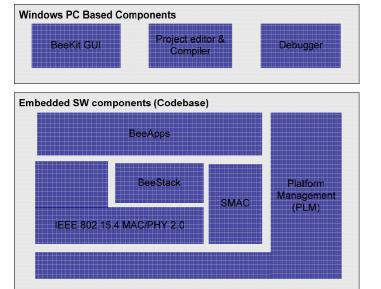
► HCS08, ColdFire (Sep/Oct)





BeeKit / BeeStack

(Run a ZigBee network in less than 30 minutes)



Target Applications

- Remote Keyless Entry
- Home Automation (HVAC, Lighting)
- Garage door opener
- Remote Metering
- RF Data Transfer
- Building Automation (Access Control)
- Industrial Control (Asset Monitoring)
- Automotive Keyless Remote

Product Summary & Differentiators

- Computer-based development environment for proprietary, 802.15.4 and ZigBee applications.
- Supports all available development boards (DSKs, NSKs, EVKs)
- User-defined hardware target function.
- Applications are decoupled from the stack implementation. Allows for easy code updates and promotes code reuse.
- Downloadable free of charge on website
- ZigBee-2006 certified BeeStack

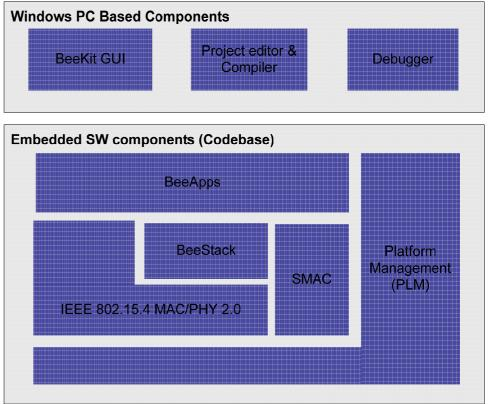
Milestone	Availability & Ordering
BeeKit	Available for download on website Burnt on a CDROM with devkits in March 2007
BeeStack	March 2007
Launch	March 2007
SRP	BeeKit (SMAC, 15.4 codebases) : FREE BeeStack (90-day license) : FREE BeeStack Standard License : \$995 (BEESTK-S08-STD) BeeStack Floating License : \$1495 (BEESTK-S08-FLT)



BeeKit Overview

BeeKit defined:

- Comprehensive code base of wireless networking libraries, application templates, and sample applications
- Graphical user interface (GUI) for the creation, modification and updating of wireless networking implementations
- Automated validation of configuration parameters
- Generation of workspace files to be imported into an integrated development environment (IDE) for continued development and debugging through xml
- Easily scalable to support new code bases and functionality





MCU's ideal for Zigbee





MC9S08QG8/4 – Feature Set

Features

► Memory

- 4k 8k Flash, capable of EEPROM emulation
- h 1k 2k bytes of RAM

Internal Clock Generator (ICG)

- Up to 10 MHz bus
- FLL
- On-chip oscillator Requires no external components
- External crystal support (16-pin only)
- Separate self-clocked source for real time interrupt
- 0.5% typical. 2% accuracy over full operating range

► Serial Communication

- IIC (synchronous)
- SPI (synchronous)
- SCI (asynchronous)

►Timers

- 2-channel Timer/PWM Module (TPM)
- 8-bit Modulo Timer Module (MTIM)

► Analog Modules

- 8-channel, 10-bit Analog-to-Digital Converter
- Analog Comparator

► Development Tools

On chip ICE and BDM

2-ch 4k 8k SCI 16-bit Flash Flash Timer 8-bit 1k2k SPI Modulo RAM RAM Timer 3-ch **S08** IIC 16-bit Core Timer ICE Analog COP & Comp **BDM** POR 8-ch ICS & 10-bit 10 MHz ADC LVI

Up to 14 GPIO

Available Packages 8 DIP, 8 SOIC, 8 DFN, 16 DIP, 16 TSSOP, 16 QFN

```
Supply Voltage Range:
Operating Temperature:
```

1.8V to 3.6V, -40 to +85C



MC9S08AW60/48/32/16 – Feature Set

Features

► Memory

- 16k 60k Flash, capable of EEPROM emulation
- here the second second

Internal Clock Generator (ICG)

- Up to 20 MHz bus
- FLL with 8 software selectable multipliers
- On-chip oscillator Requires no external components
- Bus clock divider with 8 software selectable settings
- Separate self-clocked source for real time interrupt
- 0.5% typical. 2% accuracy over full operating range

► Serial Communication

- IIC (synchronous)
- SPI (synchronous)
- 2 × SCI (asynchronous)

►Timers

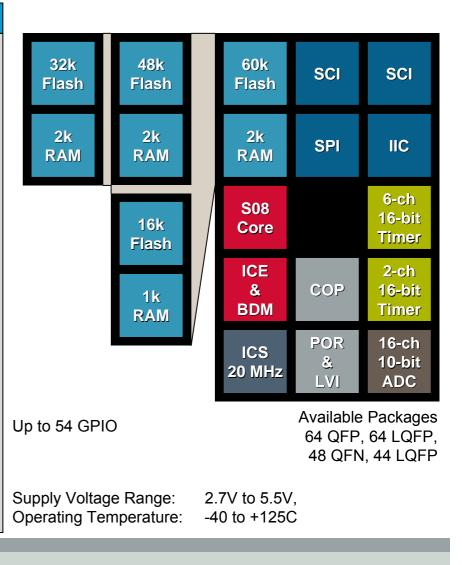
- 6-channel Timer/PWM Module (TPM)
- 2-channel Timer/PWM Module (TPM)

Analog Modules

- 16-channel, 10-bit Analog-to-Digital Converter
- Enhanced LVD

► Development Tools

On chip ICE and BDM





MC9S08GB60A/32A – Feature Set

Features

► Memory

- 32k 60k Flash, capable of EEPROM emulation
- 2k 4k bytes of RAM

Internal Clock Generator (ICG)

- Up to 20 MHz bus
- FLL with 8 software selectable multipliers
- On-chip oscillator Requires no external components
- Bus clock divider with 8 software selectable settings
- Separate self-clocked source for real time interrupt
- 0.5% typical. 2% accuracy over full operating range

► Serial Communication

- IIC (synchronous)
- SPI (synchronous)
- 2 × SCI (asynchronous)

►Timers

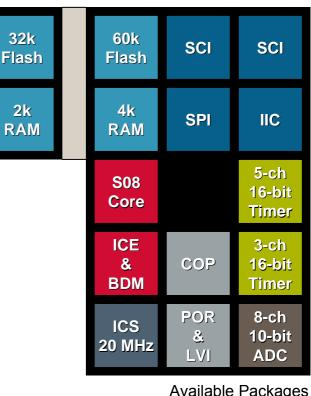
- 5-channel Timer/PWM Module (TPM)
- 3-channel Timer/PWM Module (TPM)

Analog Modules

- 8-channel, 10-bit Analog-to-Digital Converter
- Enhanced LVD

► Development Tools

On chip ICE and BDM



Up to 56 GPIO

Available Packages 64 LQFP

Supply Voltage Range: Operating Temperature: 1.8V to 3.6V, -40 to +85C



MC9S08GT60A/32A – Feature Set

Features

► Memory

- 32k 60k Flash, capable of EEPROM emulation
- 2k 4k bytes of RAM

Internal Clock Generator (ICG)

- Up to 20 MHz bus
- FLL with 8 software selectable multipliers
- On-chip oscillator Requires no external components
- Bus clock divider with 8 software selectable settings
- Separate self-clocked source for real time interrupt
- 0.5% typical. 2% accuracy over full operating range

Serial Communication

- IIC (synchronous)
- SPI (synchronous)
- 2 × SCI (asynchronous)

► Timers

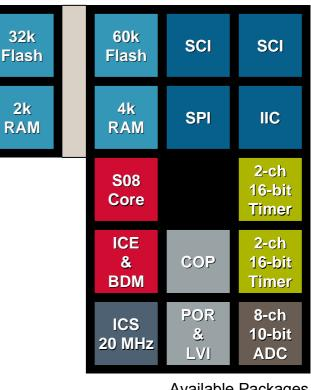
- 2-channel Timer/PWM Module (TPM)
- 2-channel Timer/PWM Module (TPM)

► Analog Modules

- 8-channel, 10-bit Analog-to-Digital Converter
- Enhanced LVD

Development Tools

On chip ICE and BDM



Up to 39 GPIO

Available Packages 48 QFN, 44 QFP

Supply Voltage Range: Operating Temperature:

1.8V to 3.6V, -40 to +85C



ZigBee Solutions – Platforms





MC13192 Developers Starter Kit


- Affordable demonstration system
- SMAC and IEEE 802.15.4 network development
- 2 Sensor Applications Reference Boards (SARD)
 - Based on Freescale's MC13192 and MC9S08GT60 MCU
 - Integrated X-Y and Z-axis acceleration sensors (MMA6261Q, MMA1260D)
 - LEDs and switches for demonstration monitoring and control
 - Onboard Background Debug Module port for MCU flash reprogramming and incircuit hardware debugging
 - RS-232 port for monitoring and Flash programming
 - Range approximately 125m line-of-sight
- Dual printed antenna reference design
- Power Adapters, Batteries and Cables
- USB Multilink BDM Programmer/Debugger
 - 13192DSK-BDM-A00

- Includes Metrowerks CodeWarrior™ Development Studio for HCS08 16 KB Special Edition
- SMAC Source Code and Sample Apps
- IEEE 802.15.4 Object Code and Test Tools
- Orderable part number:
 - 13192DSK-A00: Suggested resale: \$199 USD
 - 13192DSK-BDM-A00: Suggested resale \$299 USD






MC13192 Sensor Applications Reference Board










MC1321X Development Kits

- 2nd generation development kit
 Hardware
 - End Node
 - 13213-SRB
 - Coordinator/Router Board
 - 13213-NCB
- ► Features/Benefits
 - MC13213 ZigBee-compliant 2.4GHz SiP
 - MMA7260Q 3-axis Acceleration Sensor (13213-SRD only)
 - Temperature Sensor (13213-SRD only)
 - Printed F antenna
 - Onboard expansion capabilities for external application-specific development activities
 - LEDs and switches for demonstration monitoring and control

- LCD for demonstration messaging (13213-NCB only)
- Connections for battery or external power supply
- RS232 and USB
- USB Multilink BDM Debugger/Programmer (-BDM kits only)
- Scalable Software support for easy development of customer specific network topologies









RD3152MMA7260Q: ZigBee <u>S</u>ensing <u>T</u>riple <u>A</u>xis <u>R</u>eference Design (<u>ZSTAR</u>)

RD3152MMA7260Q Features:

Provides robust wireless communication using the powerful, easy-to-use 2.4GHz frequency MC13191 transceiver.

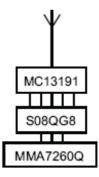
System Features:

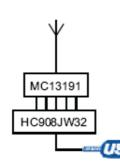
- > Consumer and industrial wireless sensing applications
- Demo Modules for 6 sensing functions Fall, Tilt, Motion, Positioning, Shock and Vibration - for multifunctional applications.

Hardware Features:

- Pin to pin compatible with MC13192 and MC13193 allowing implementation of ZigBee applications.
- MC68HC908JW32 (USB 2.0 Full Speed) and MC9S08QG8





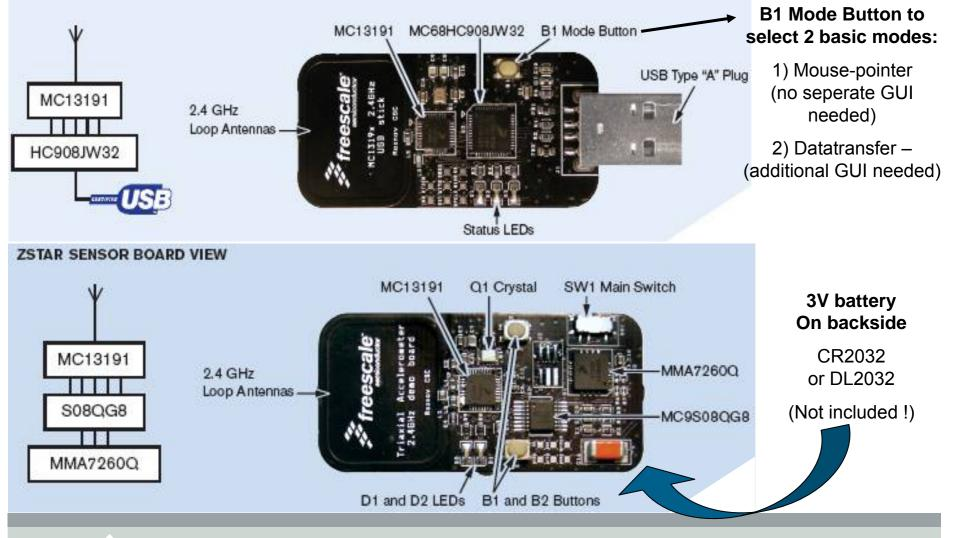






ZSTAR DEMO RD3152MMA7260Q

ZSTAR USB STICK BOARD VIEW





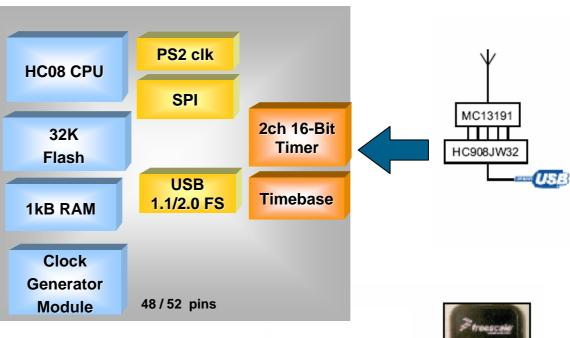
MC908JW32 – USB-MCU used in ZSTAR DEMO

Supply Voltage/ Performance

- 3V 5.5V Operating Voltage, 8MHz bus operation
- Core
 - 8bit HC08 core upward compatible with HC05

Memory

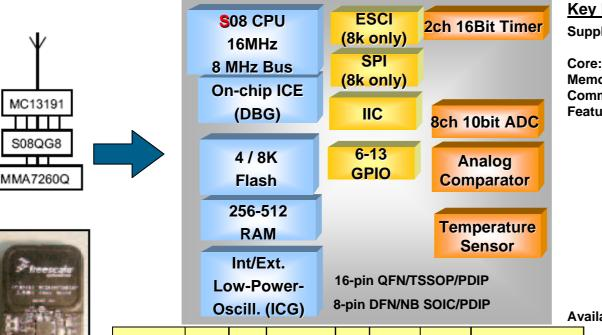
- 32K Flash, 1K bytes of RAM
- Communications
 - USB 1.1/2.0 PHY with Full speed transfer capability, SPI
- Features/ Benefits
 - 1 x 2 channels 16bit Timer, PS2 Clock Generator, Time base wakeup module, 2 dedicated external interrupt, 12 individual LED driver, Up to 34 GPIO
- Available Packages
 - 48 QFN, 52 QFP







MC9S08QG8 – MCU used in ZSTAR DEMO



	Flash	RAM	Timer	I/O	Serial	ADC	Package
9 <mark>5</mark> 08QG8	8K	512	2 ch 16bit IC/OC/PWM	13	I2C, SCI, SPI	8ch 10bit	16 pin PDIP/QFN/TSSOP
9 <mark>5</mark> 08QG8	8K	512	1 ch 16bit IC/OC/PWM	6	I2C	4ch 10bit	8 pin PDIP/NB-SOIC/DFN
9 <mark>S</mark> 08QG4	4K	256	2 ch 16bit IC/OC/PWM	13	I2C, SCI, SPI	8ch 10bit	16 pin QFN/ TSSOP
9 <mark>S</mark> 08QG4	4K	256	1 ch 16bit IC/OC/PWM	6	I2C	4ch 10bit	8 pin NB-SOIC/DFN/PDIP

Key Features/Benefits

Supply Voltage 1.8V - 3.6V. -40C to +125 C Core: 16MHz HCS08 Core/ 8MHz Bus Frequency Memory: 4kB - 8kB Flash/ 256B - 512B RAM Communications: ESCI, SPI, IIC Features/ Benefits: 8MHz Internal @ 1.8V - 3.6V Flash Read/Write @ 1.8V Internal Osc (2% Precision over temp. & frequency) On-chip ICE (DBG) Background Debug Controller (BDC) 2-ch, 16-bit, IC/ OC, or PWM COP. 10-bit ADC. ICS with FLL. LVI. RTI Up to 13 GPIO Power Saving Modes On-chip temperature Sensor Pincompatibility to 9S08QD4 & 9RS08KA2 (8-pin)

Available Packages

16-pin SOIC/TSSOP/PDIP 8-pin DFN/SOIC/PDIP

Target Applications:

Electronic power meters, Sensors, Wireless comm. Home appliances, Security systems, etc...





- For the first time: True 8 bit to 32 bit Processor Continuum
- Wide range of competitive **low power/low cost** 8 bit MCUs which fit to your application.
- Comprehensive, free/low cost, easy to use development tools - Fast Track
- Full ZigBee solution hw/sw including ZeeStack, BeeKit, SiP and PiP



ZSTAR – characteristics to demonstrate

🐥 Sensing Triaxis Accelerometer Reference (STAR) board







